Product	SiC SBD	Package	TO-263AB(LPTL)

#### 1.Scope

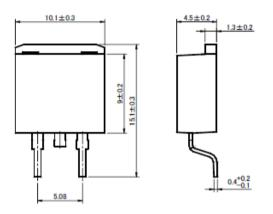
ROHM

This specification covers the tape packing requerements for LPTL

For individual transistors the applicable specification shall be reffer to.

#### 2.Compornents description

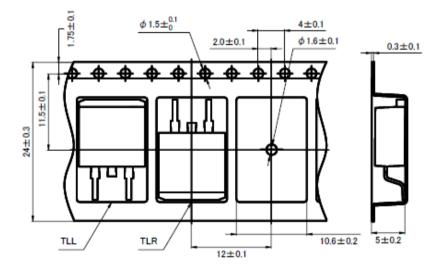
Packing



Note) The applicable specification discribes in detail for individual SiC. Unit: mm

This figure is only for reference.

### 3. Taping dimensions



Unit: mm

Note) Feed holes might be cover with the adhesive tape, but nothing will affect for using by that.

Packing-TO-263AB\_E

## 4. Taping packing spesification

- 4-1 Direction of tape winding
  - TLL: Connection heat radiation fin comes to feeding hole side.
  - TLR: Connection terminal lead comes to feeding hole side.

Unless specified otherwise piease place order with TL trend.

## 4-2 Cumulative pitch tolerance

The cumulative pitch tolerance of the mold for producing the carrier tape shall be within  $\pm 0.2$ mm per 10pitches.

## 4-3. The minimum radius to bend the carrier tape

Carrier tape shall be flexible enough to protect from no component and damage under a minimum radius of 50mm. However, it shall be defined only inside of carrier tape.

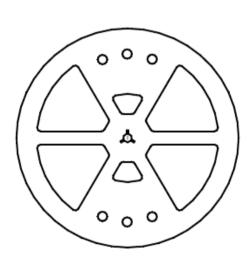
### 4-4. The material of carrier tape.

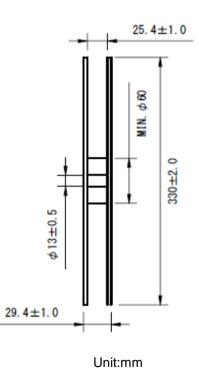
PET

### 4-5. Failure Rate

	Rate of occurrence	Remarks	
Continuous missing	0%	Except leader and trail portion	
Uncontinuous missing	MAX 0.1%/reel		

## 5.Reel dimensions





Packing-TO-263AB\_E

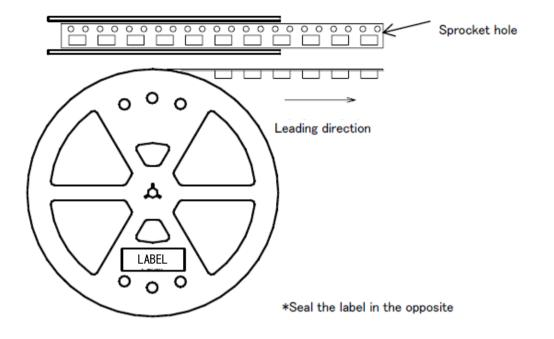
# Packing

content

#### 6.Reeling specification

6-1.Reeding direction

Leading diorection of carrier tape shall be indicated as below.



### 6-2.Leader

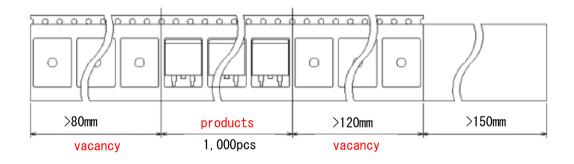
Leader tape shall be separeated into two parts-an adhesive tape at first part and carrier tape without products.

### 6-3.Trail

Trail tape shall remain with no product and trail tape shall not be sticked directly on a reel.

### 6-4.Treatment

The end of leader tape shall be fixed with the white adhesive tape.



# Packing

content

7. Type Product codes of taping shall be composed as indicated below.

QST1 <u>TLL</u> Type code Taping code

8.Quantity Quantity per one package is 1,000pcs.

Ex:

9.Marking Each reel shall be legibly marked the following items.

Type
Quantity
Lot No.
Inspector
Trademark

il of the second secon

10.Package The reel shall be packed in the paper case. And put the top on it by the adhesive tape at 2position.

